12W DALI DT8 NFC Enabled LED Driver(Constant Current)



Important: Read All Instructions Prior to Installation

Function introduction



Product Data

	LED Channel	2					
	DC Voltage	6-42V					
	Current	100-700mA via NFC tool; Min.current gear lower to 0.1mA, default 300mA					
Output	Current Accuracy	±3%(±1%@Certain full load) @ full load					
	Rated Power	Max. 12W					
	Voltage Range	200-240VAC/200-240VDC					
	Absolute Voltage Range	176-264VAC/176-280VDC					
	Frequency Range	0/50/60Hz					
	Power Factor (Typ.)	> 0.96 @ 230VAC Full load					
	Total Harmonic Distortion	THD ≤ 10% (@ full load / 230VAC)					
Input	Efficiency (Typ.)	> 80% @ 230VAC full load					
	AC Current (Typ.)	0.1A @ 230VAC					
	Inrush Current (Typ.)	Max. 3.96A at 230VAC; 80µs duration					
	Leakage Current	< 5mA/230VAC					
	Standby Power Consumption	< 0.5W					
	Anti Surge	L-N:2KV					
	Dimming Interface	DALI Device Type 8 (DALI consumption < 2mA)/ AC Push					
Control	Dimming Range	0.01%-100%@ Max current					
Control	Dimming Method	Amplitude/CCR dimming					
	Dimming Curve	Linear/ Logarithmic optional					

Protection	Short Circuit	Yes, remove the fault conditions and re-power the device.					
	Over Current	Yes, remove the fault conditions and re-power the device.					
	Over Temperature	Yes, remove the fault conditions and re-power the device.					
Environment	Working Temp.	-25°C ~ +45°C					
	Max. Case Temp.	Tc=85°C					
	Working Humidity	10% ~ 95% RH non-condensing					
	Storage Temp. & Humidity	-40°C ~ +80°C, 10% ~ 95% RH					
	Safety Standards	EN61347-1, EN61347-2-13					
	Withstand Voltage	I/P-O/P: 3.75KVAC					
Safety & EMC	Isolation Resistance	I/P-O/P: 100M Ohms / 500VDC / 25°C / 70% RH					
	EMC Emission	En55015, EN61000-3-2, EN61000-3-3					
Others	EMC Immunity	En61547, EN61000-4-2,3,4,5,6,8,11					
	MTBF	191350H, MIL-HDBK-217F @ 230VAC full load and 25°C ambient temperature					
	Dimension	135x35x20mm (L*W*H)					
	Warranty	5 Years					

- In compliance with IEC 62386-101:2014, IEC 62386-102:2014, IEC 62386-207 Ed2, IEC 62386-209:2011
- Built-in DALI-2 interface, DALI DT8 device
- Dimmable LED driver. Max. output power 12W
- 100-700mA current selectable via NFC program tool. Min.current gear lower to 0.1mA
- DALI Address/Group/Scene setting via NFC program tool.
- ullet Class lacksquare power supply, full isolated plastic case
- High power factor and efficiency
- To switch and dim Tunable White LED lighting fixtures
- Amplitude/CCR dimming, smooth and deep dimming
- Compatible with universal DALI masters that support DT8 commands
- Error report function
- IP20 rating, suitable for indoor LED lighting applications
- 5 years warranty

Safety & Warnings

- DO NOT install with power applied to the device.
- DO NOT expose the device to moisture.

Operation

With DALI master

1. DALI Address

1 DALI address for 2 channels output are assigned by DALI Master controller automatically, please refer to user manuals of compatible DALI Masters for specific operations.

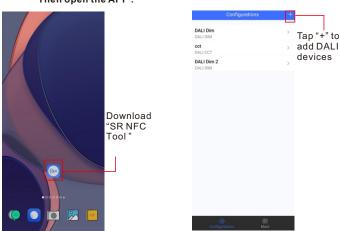
With NFC Programming devices

Note

- 1) Do wiring according to the wiring diagram and power on the DALI system.
- 2) Recommend setting parameters without power-on the DALI devices .
- 2) Please make sure your mobile phone has NFC function and enable it .

Working with "SR NFC Tool" APP

Step 1: Download the APP (searching "SR NFC Tool" from App Store and Google Play). Then open the APP.





Note: 1. Please Make sure that you have enabled NFC function with your mobile phone/ tablet

- 2. Please Make sure that the "NFC position" is matched.
- 3. Please do not power on the device before setting.
- 4. If you can't download "SR NFC Tool". Please contact with us.

Step 2: Add device, and name it as you wish.



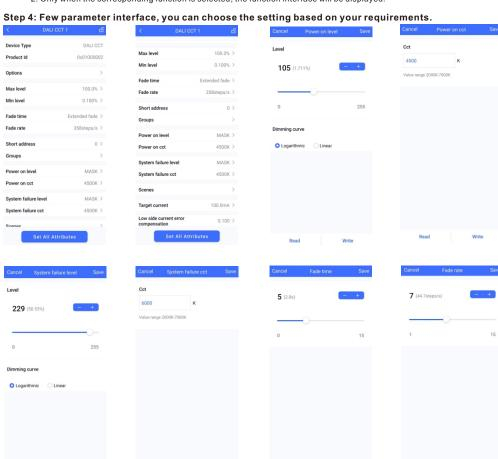




Step 3: Unlock device, enter parameters configuring page.

< D	ALI CCT 1
evice Type	DALI CCT
Product Id	0x01000002
Max level	100.0%
fin level	0.100%
ade time	Extended fade
de rate	358steps/s
ort address	0
oups	
wer on level	MASK
wer on cct	4500K
stem failure level	MASK
rstem failure cct	4500K
nes	
net current	100 0mA
Set A	II Attributes

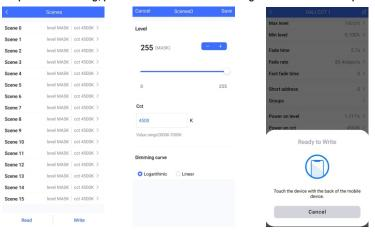
- Note: 1. You have to unlock the device then do some settings
 - 2. Only when the corresponding function is selected, the function interface will be displayed.



Step 5: After setting, please save the selected configuration via NFC and power on the device.

de rate

ast fade tim

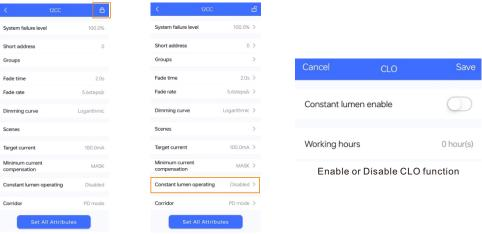


Tips

- 1. NFC function doesn't require any power driver.
- 2. Many functions can be configured by NFC. Kindly check your desired functions.
- 3. All of our DALI drivers are in the best performance within our DALI master/ DALI IoT gateway.
- 4.This is a 2-channel output product, so we recommend ensuring that both loads are connected and have the same loads for each channel at the same time during testing.
- 4.1If you have to connect 1 channel to test, please follow the following moves (before powering on).
- 4.1.1If you are connected to "+/WW" (signal channel), please make sure to set <u>"power on CCT"</u> of NFC Driver to 2700k (DALI default value), and write to the device.
- 4.1.2If you are connected to "+/CW" (signal channel), please make sure to set <u>"power on CCT"</u> of NFC Driver to 6500k (DALI default value), and write to the device.

CLO AND CORRIDOR DIM(CD) FUNCTION INSTRUCTION

1. Open APP, and Find the CLO/CD functions



Read From the NFC Driver Unlock it, and Click here to enter CLO settings

2.Enter CLO Setting homepage







Enable CLO function

Click "1", and set its time and level

Set your desired time and levels.
Graphic display

Tips:

Working hours: Ability to calculate the working hours of a single driver.

Additional Remarks

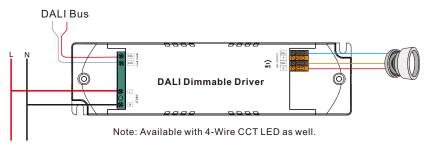


- 1. Please make sure your APP version is 1.0.10 or higher.
- 2. Please make sure NFC driver's firmware is available with CLO functions.

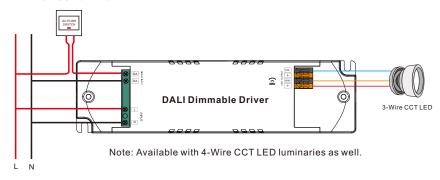
Wiring Diagram

1. With DALI bus

1) With 3-wire CCT LED luminarie



2. With AC PUSH dimmer

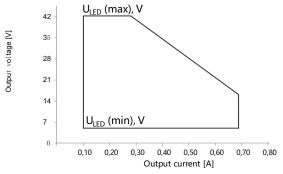


AC Push Function

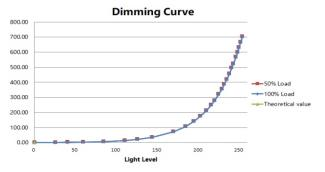
- 1) Click the button to switch ON/OFF
- 2) Press and hold down the button to increase or decrease light intensity to desired level and release it, then repeat the operation to adjust light intensity to opposite direction. The dimming range is from 1% to 100%.
- 3) Double click the button to switch between brightness mode and color temperature mode.
- 4) Press and hold down the button to change color temperature under color temperature mode.

Product Dimension 135 mm 3.2 mm 8 22 126.8 mm

Operating window

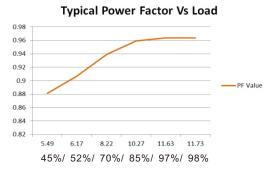


Dimming Curve



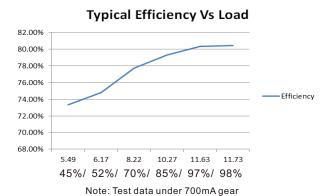
Note: Test data under 700mA gear

Driver Performance

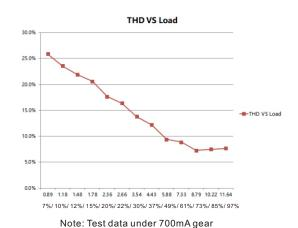


Note: Test data under 700mA gear

Driver Performance



Driver Performance



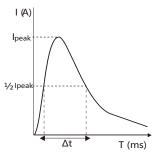
Expected Lifetime

Module Number	Output current	Та	30 °C	40 °C	45 °C	•••	
SRP-2305N-12CC100-700	100 – 700 mA	Tc	50 °C	60 °C	65 °C	•••	85 ℃
SRP-2309N-12CCT100-700	100 – 700 mA	Lifetime	> 100,000 h	> 100,000 h	> 100,000	h	> 40,000 h

The LED driver is designed for a lifetime stated above under reference conditions . The relation of tc to ta temperature depends also on the luminaire design.

MCB Load Quantity

Module Number	lpeak	Twidth				Max	.qua	ntity	of L	ED D	rive	per	мсв				
			B10	B13	B16	B20	B25	C10	C13	C16	C20	C25	D10	D13	D16	D20	D25
SRP-2305N-12CC100-700	3.96A	90µs	37	49	60	75	94	63	81	100	125	156	80	104	128	160	200
SRP-2309N-12CCT100-700	3.96A	90µs	37	49	60	75	94	63	81	100	125	156	80	104	128	160	200



Note:

- 1. Those MCB parameters are based on ABB S200 series circuit breakers.
- For different brands and models of miniature circuit breakers, the quantity of drivers will have difference.
- 3.Please do not exceed the above-mentioned quantity during on-site installation, and the specific load quantity shall be subject to on-site installation.
- 4.When the installation environment temperature of MCBs exceeds $30^{\circ}\mathcal{C}$ or when multiple MCBs are installed side by side, the number of mounted drives will be reduced, which requires recalculation.
- 5. Type C MCB's are strongly recommended to use with LED lighting

Update log

Date Version		Update content	Update by		
2023-6-17	V1.7	Update CLO function	Romeo		

Note: Subject to change without notice. Please contact us if you have any questions.